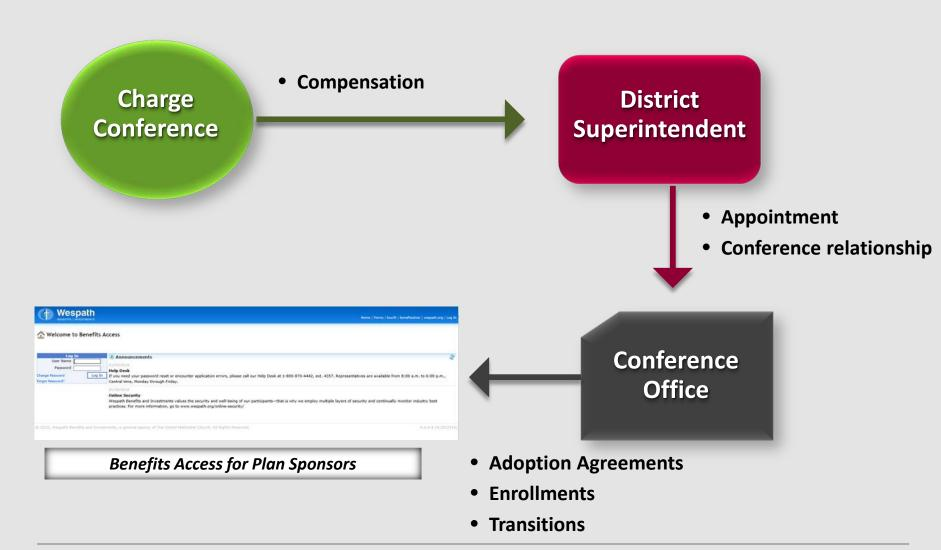




## Agenda

- Data Flow
- Key Processing Dates
- Denominational Reporting Results
- Putting the Pieces Together
- Impact of Missing Pieces
- Case Study

### **Data Flow**



Quadrennial Benefits Conference 2016

### **Data Flow**

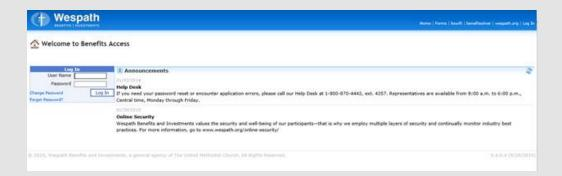


UMPIP deferrals





- Indicative data
- Life events



**Benefits Access for Plan Sponsors** 

### **Data Processing Dates**

- Daily and monthly
- Larger off-cycle changes
  - January 1
  - June 1/ July 1
- Participants can make direct updates in Benefits Access

### **Denominational Reporting Results**

of compensation changes on-time

of service changes on-time

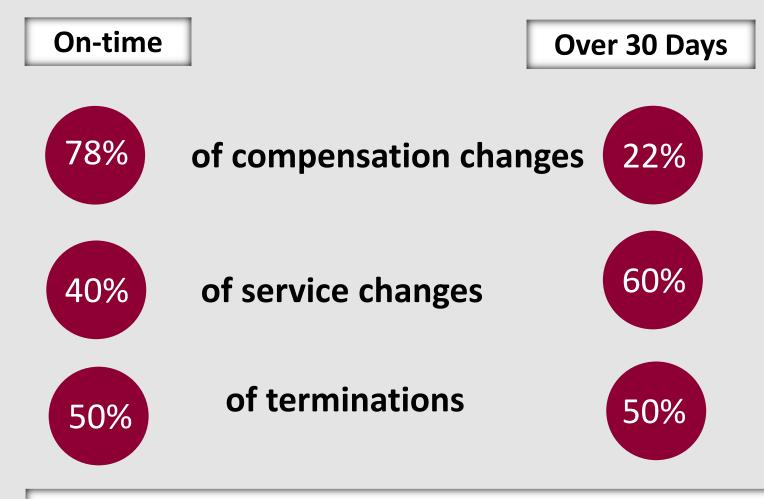
72%

#### of terminations on-time

- Administrative leave
- Honorable location
- Discontinuance
- Withdrawn/surrender of credentials

On-time = prior to the effective date or 2 days prior to monthly settlement

## **Conference Reporting Results**

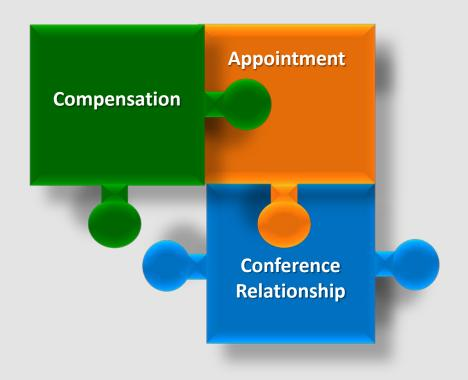


On-time = prior to the effective date or 2 days prior to monthly settlement

## Puzzle Activity

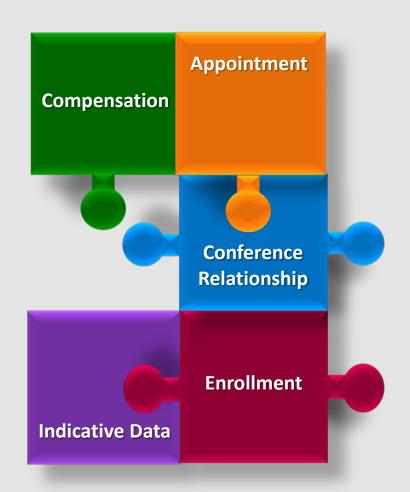
#### **Impact of Missing Data**

- Incorrect eligibility for retirement, welfare and/or health plans
- Late contributions/ missed earnings
- Incorrect benefit calculations and projections
- Service credited to the wrong conference



#### **Impact of Missing Data**

- Incorrect plan enrollment
- IRS self correction program
- Late contributions and earnings
- Incorrect benefit projections
- Inaccurate benefit options and set-up



### **Impact of Missing Data**

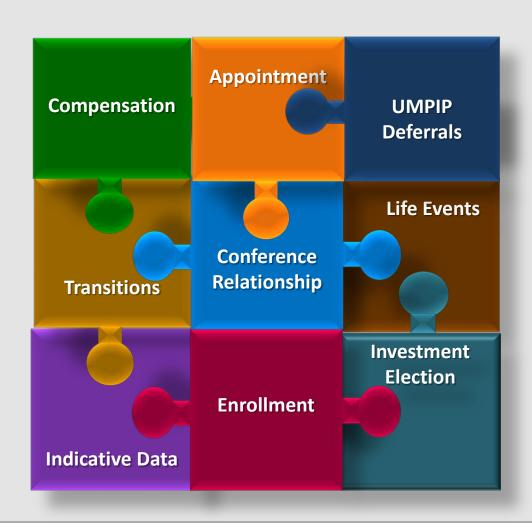
- Late contributions/missed earnings
- Incorrect account balances
- Account balance invested incorrectly
- Gap with retirement readiness calculations



Quadrennial Benefits Conference 2016

### **Impact of Missing Data**

- Plan enrollment error
- Incorrect contributions applied
- Service accruing incorrectly
- Incorrect beneficiaries
- Late payment of survivor benefits



## **Case Study**

### **Historical Service Record Correction**

- Service from July December 1987 (discovered 2015)
  - Total owed by the conference = \$11,609.11
  - Missed MPP contributions = \$1,235.76
  - Missed earnings = \$10,373.34
- Service from July 1, 2011 June 30, 2012 (discovered 2015)
  - Total owed by the conference = \$2,446.32
  - Missed CRSP DC contributions = \$1,635.06
  - Missed earnings = \$811.26

Quadrennial Benefits Conference 2016

## Case Study

#### Other cost considerations...

- Research time
  - Conference submits documentation
- Manual calculation of missed contributions and lost earnings
  - 3 hours to 8 hours

